

D1- Monoblock Directional Control Valve Hydraulic

Functional Symbol:

Click here for spool options

Description:

The Metro line of direction control valves, from Doering, has a one-piece monoblock body construction of high-tensile cast iron with hard chrome plated and precision-fitted spools for long life and low leakage. With its low profile, these are perfect for any mobile or agricultural hydraulic solutions. This valve is rated for an operating pressure of 3,000 psi (207 bar) and 6 GPM (22.7 LPM).

Features:

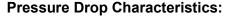
- Optional adjustable relief valves
- Power beyond options
- Handle options
- Spool detent and centering options
- Easy installation with pressure (inlet) and tank (outlet) ports on same end.
- Low profile valve, easy installation in tight locations
- Load check for each spool prevents accidental load drop (omitted with motor spool).
- SAE #6 ports

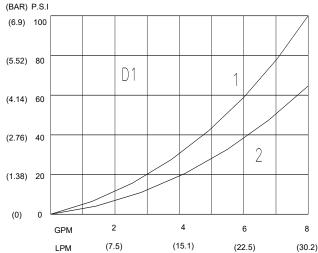
Installation Examples:

<u>Hydraulic Circuit- Selector Valve w Optional Float Spool</u> Hydraulic Circuit- Double Selector w Power Beyond Directional

Specifications:

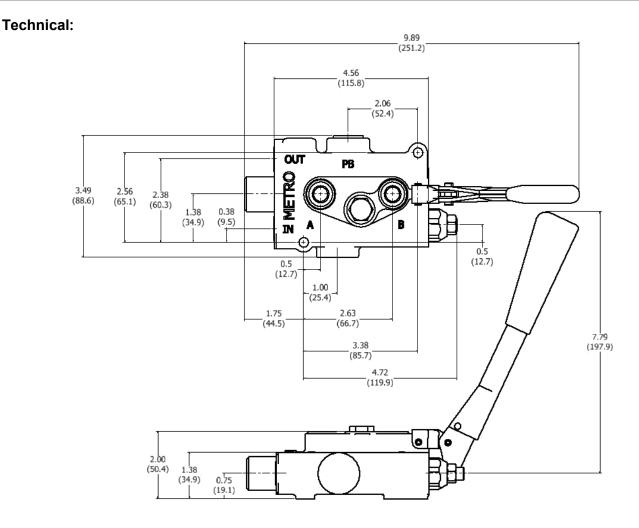
Flow	Pressure	Temperature	
6 GPM	3000 PSI	-22° to + 194° F	4 LBS. 6 0Z
(22.7 LPM)	(207 Bar)	-30° to + 90° C	(1.98 KG.)







D1- Monoblock Directional Control Valve Hydraulic



Ordering Instructions:

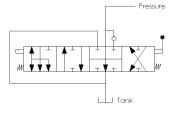
Model	Relief Pressure	Spool Type Options	Power Beyond	Handle Options	Finish Options
D1	O No Relief G 900 PSI A 1000 PSI B 1500 PSI C 2000 PSI D 2500 PSI E 3000 PSI	 Float Spool Tandem Spool-Spring Center Tandem Spool-Spring Center TEL Tandem Spool-Apring Center w\.250 hole in tang Tandem Spool-3 Position Detent Tandem Spool-Spring Center-Micro Switch Tandem Spool-2 Position Detent, Spool In Tandem Spool-2 Position Detent, Spool Out Motor Spool- Spring Center Motor Spool- Position Detent Motor Spool-3 Position Detent Motor Spool-3 Position Detent Motor Spool-2 Position Detent Motor Spool-3 Position Detent Motor Spool-2 Position Detent, Spool In Motor Spool-2 Position Detent, Spool In Motor Spool-3 Position Detent, Spool In Motor Spool-3 Position Detent, Spool Out Y2 3 Way Spool-3 Position Detent Y3 3 Way Spool-3 Position Detent Y4 3 Way Spool-Spring Center-Micro Switch 	 PB not included-plugged Power Beyond S Closed Center Plug 	 H Stamped handle with grip HU Stamped handle with grip. Configured to install handle 180°. NL 90° Handle Position, Rod with handle NLR 90° Handle Position, Rod with handle. Configured to install handle 180°. 	 ZP Zinc Plated N Micro switch shroud and wires. NDO Micro switch shroud and wires, N/O.

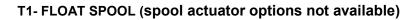


Pressure

D1- Monoblock Directional Control Valve Hydraulic

Spool Type Options:





4 WAY 4 POSITION OPEN CENTER This spool option is used to control a double acting cylinder or a reversible motor. In the fourth position both of the work ports are open and oil goes through the open center passage. In neutral both of the work ports are blocked and oil goes through the open center passage to the next spool of a multi-spool valve or the power beyond of a single spool valve.

T-TANDOM SPOOL

4 WAY 3 POSITION OPEN CENTER This spool option is used to control a double acting cylinder or a reversible motor. In neutral both of the work ports are blocked and oil goes through the open center passage to the next spool of a multi-spool valve or the power beyond of a single spool valve.

M-MOTOR SPOOL

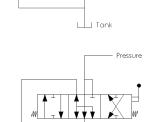
4 WAY 3 POSITION OPEN CENTER This spool option is used to control a double acting cylinder or a reversible motor. In neutral both of the work ports are open and oil goes through the open center passage to the next spool of a multi-spool valve or the power beyond of a single spool valve.

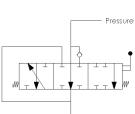
Y-3 WAY 3 POSITION SPOOL

3 WAY 3 POSITION OPEN CENTER This spool option is used to control a single acting cylinder or a unidirectional motor. In neutral the work ports are blocked and oil goes through the open center passage to the next spool of a multi-spool valve or the power beyond of a single spool valve.

Spool Actuator Options:

- 2- Tandem Spool-Spring Center
- 2FL- Tandem Spool-Heavy Duty Spring Center
- E2- Tandem Spool-Spring Center w\.250 hole in tang.
- 3- Tandem Spool-3 Position Detent
- 4- Tandem Spool-Spring Center-Micro Switch
- 5- Tandem Spool-2 Position Detent, Spool In
- 6- Tandem Spool- 2 Position Detent, Spool Out

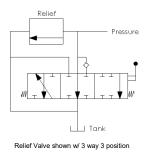






D1- Monoblock Directional Control Valve Hydraulic

Relief Valve Options:



O- No relief valve installed

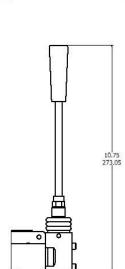
- G- Relief valve set at 900 psi adjustable range is from (500 to 2499 psi)
- A- Relief valve set at 1000 psi adjustable range is from (500 to 2499 psi)
- B- Relief valve set at 1500 psi adjustable range is from (500 to 2499 psi)
- C- Relief valve set at 2000 psi adjustable range is from (500 to 2499 psi)
- D- Relief valve set at 2500 psi adjustable range is from (2500 to 3000 psi)
- E- Relief valve set at 3000 psi adjustable range is from (2500 to 3000 psi)

Handle Options:

All Handles are shipped unassembled to prevent damage in transit.

 $\ensuremath{\text{H}-}$ Stamped handle with grip.

HU– Stamped handle with grip. Configured to install handle 180 degrees from image shown.



NL- 90 degree handle, Rod with handle

NLR– 90 degree handle, Rod with handle. Configured to install handle 180 degrees from image shown.

